


Uniclass L2226		
CI/SfB		
	(22.3)	

June 2021



Washroom Colour Selector



We believe well-designed washrooms should be available to everyone...

Bushboard have been developing cubicle and washroom systems for over 80 years and our reputation has been built on delivering quality products at affordable prices.

We do this by combining innovative design with quality materials and fittings to deliver great style and great value.

This straightforward approach means our tried and trusted ranges are specified time and time again.



ABOVE - QUADRO™STANDARD HEIGHT CUBICLES


Doors: Lime Green | **Pilasters:** Slate Grey | **Fittings:** Light Grey | **Vanity:** Counter Top Vanity Unit in Slate Grey with Slate Grey undervanity and Lime Green panels | **Basin:** Shenley 500 Counter Top Basin | **Tap:** Langley Mono Basin Mixer Tap

...in an amazing range of colours!

We also understand that colour can truly enhance any washroom design.

Our carefully selected palette of colours includes bold, striking shades alongside cool understated greys, warm rich veneers and pale pastels so whatever look and feel you want to create the only limit is your imagination!

For colour inspiration view our washroom designs at www.bushboard-washrooms.co.uk



LAMINATE COLOURS MFC, HPL, SGL




LAMINATE COLOURS MFC, HPL, SGL



^{*} Please note MFC & HPL wood grains will have a grained/textured finish. SGL wood grains will have the standard matt/textured finish. Please request a sample.

[©] Bushboard Washroom Systems 2021

COLOURCOATTM




REAL WOOD VENEERS



Our Real Wood Veneers are created using advanced techniques which achieve incredible consistency of colour and grain. Our veneers are produced from only ecoresponsible and sustainable forests. Choose from our specially selected range below or for more information, contact us on 01536 533 620.

SOLID SURFACE FOR VANITIES AND WASHTROUGHS



Manufactured from an advanced composition of minerals and acrylic polymer, solid surface delivers a beautiful seamless finish that is exceptionally hardwearing.

LAMINATE PRINTS HPL





Hand Prints BB294



Jumble Blocks BB205

Children want welcoming washrooms that are bright, clean and safe. Colour plays a vital role in achieving great washroom design and kids just love experimenting with our colour range and unique laminate prints.

Colour Creations

"The circles are nice and bright and good for art as it shows how to make other colours"

Tara, aged 7

Hand Prints

"I like the bright hand colours"

Maggie, aged 4

Jumble Blocks

"I love this because it's so colourful, all mixed up and fun to look at!"

Joseph, aged 7



DESIGN SERVICES

Experiment with colour! Our online Design Tool makes choosing your own unique washroom as easy as 1, 2, 3!

- 1.Start by visiting www.bushboardwashrooms.co.uk and select the Design Tool option.
- 2. Add your favourite colours at the touch of a button.
- 3. Once you are happy with your chosen colour scheme, save, share and print your design.

Only available on doors. Prints shown above are not to scale.

© Bushboard Washroom Systems 2021

PERFORMANCE PANEL OPTIONS

Melamine Faced Chipboard (MFC)

High performance Melamine Faced Chipboard, 650 kg/m3 density, moisture resistant, suitable for dry environments with light to medium use.

Panels supplied square edged with matching 1mm PVC lipping

High Pressure Laminate (HPL)

High Pressure Laminate bonded onto 680kg/m3 density moisture resistant chipboard, suitable for dry environments with more intense use

Panels supplied square edged with matching 1mm PVC lipping or with postformed vertical edges

Solid Grade Laminate (SGL)

High density Solid Grade Laminate, 1400kg/m3, impervious to water, suitable for the most demanding environments where strength and/or water resistance are required.

- Finished panel thickness 13mm*
- Polished radiused black edges

ColourCoat™

MDF core sprayed with one coat of primer and finished with pigmented polyurethane lacquer, 720kg/m3 density. Moisture resistant, suitable for dry environments with light to medium use.

Real Wood Veneer


MDF faced both sides with Real Wood Veneer, suitable for dry environments with light to medium use.

Panels supplied square edged with durable ABS lipping to perfectly match veneer

COLOUR SAMPLE SERVICE

Our sample service can make choosing your washroom design easier than ever; laminate swatches, Solid Surface and Real Wood Veneer samples can be delivered in just 24 hours.

To order samples call 01536 533620 or visit our website.





Bushboard Washroom Systems Ltd

Unit 1400 1st Floor Montagu Court Kettering Parkway Kettering Venture Park Kettering NN15 6XR

T+44 (0)1536 533 620. **E** <u>washrooms@bushboard-washrooms.co.uk</u> **www.bushboard-washrooms.co.uk**

After Sales and Customer Care: T +44 (0)1536 533660

Colours in this brochure are as accurate as the printing process allows. Bushboard Washroom Systems Ltd reserves the right to alter or change specification without notice.

* Nominal thickness

© Bushboard Washroom Systems Ltd, 2021.

9s the registered trade mark of Bushboard Limited.